

How Can You Get a > 5.00% Yield?

And When Is the Best Time to Invest?

Presented By PFM Asset Management LLC

October 12, 2022

209 S LaSalle Street 2nd Floor Chicago, IL 60604

pfmam.com

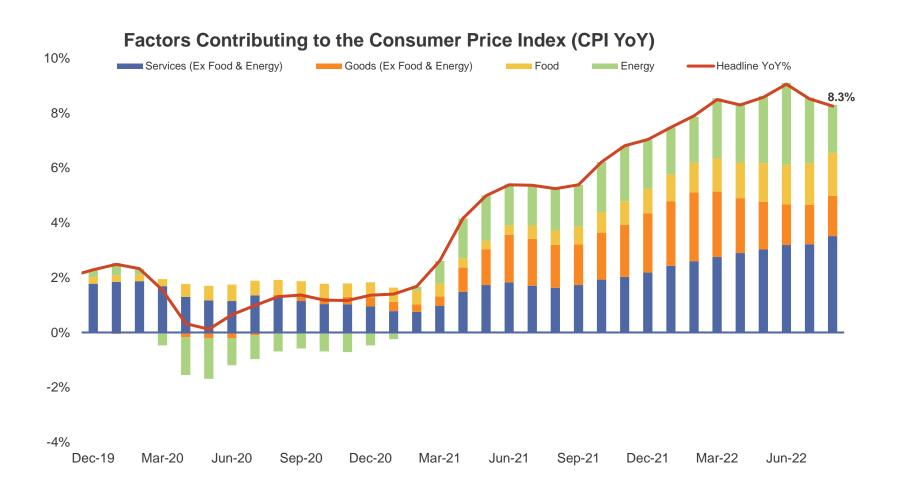
PFM Asset Management LLC

NOT FDIC INSURED: NO BANK GUARANTEE: MAY LOSE VALUE

The Federal Reserve



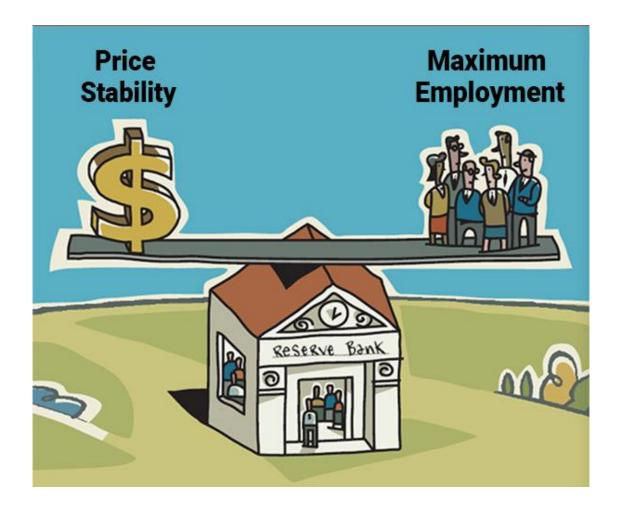
Consumer Inflation



3

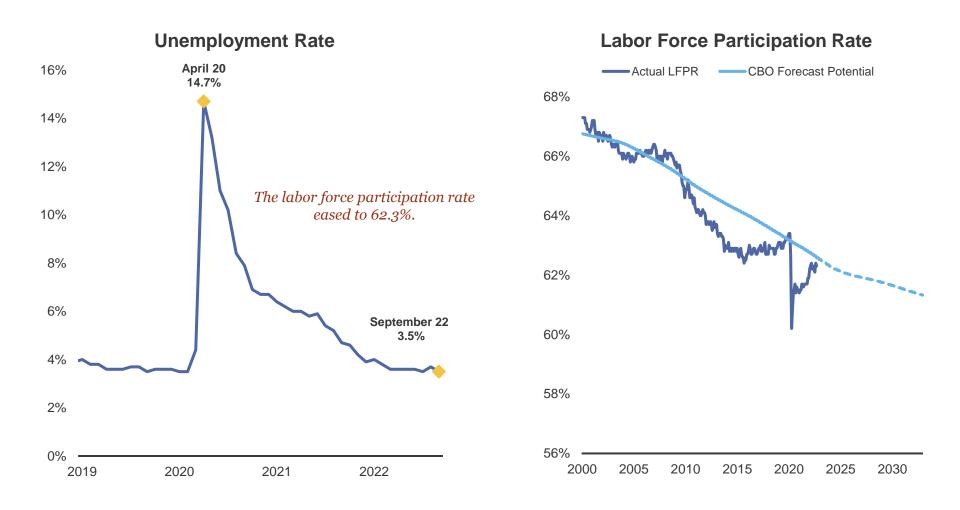


The Fed's Dual Mandate





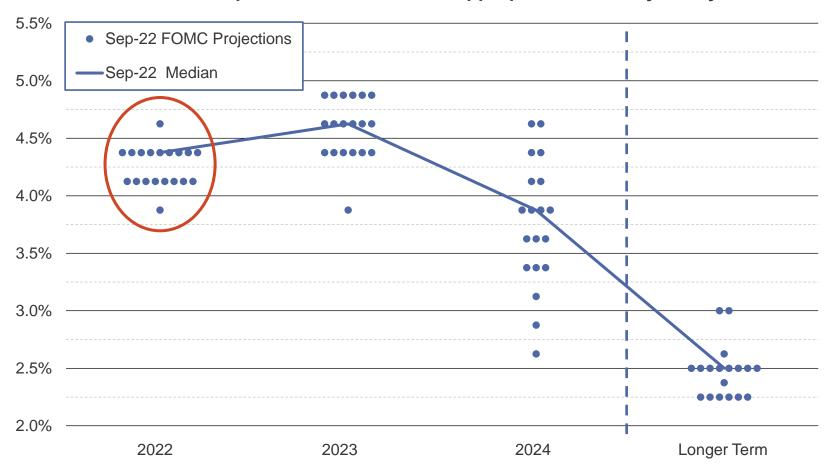
U.S. Economy Added 263,000 Jobs in September; Unemployment Rate Dropped to 3.5%





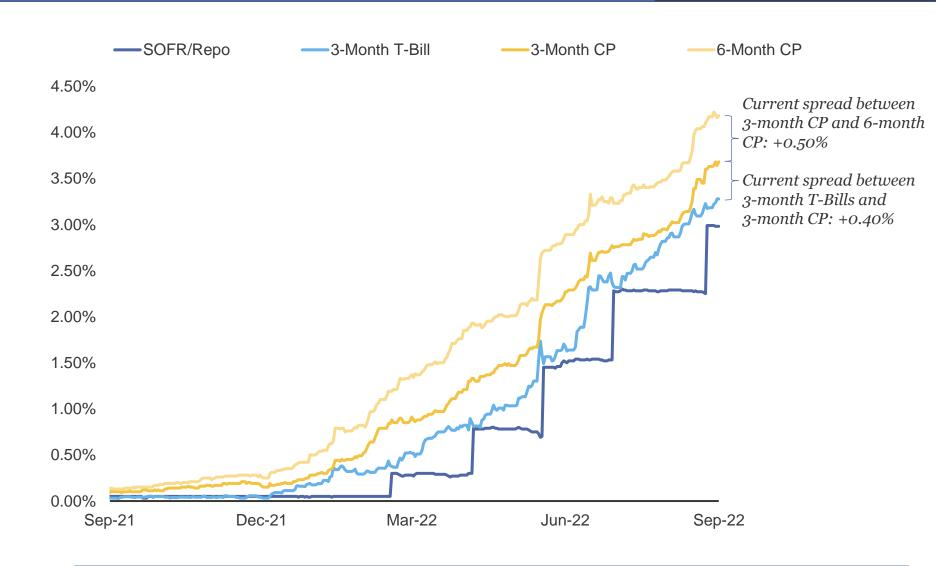
Federal Reserve Officials Project Elevated Rates Through the End of 2023

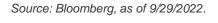
Fed Participants' Assessments of 'Appropriate' Monetary Policy





Short-Term Rates Price in Further Fed Rate Hikes

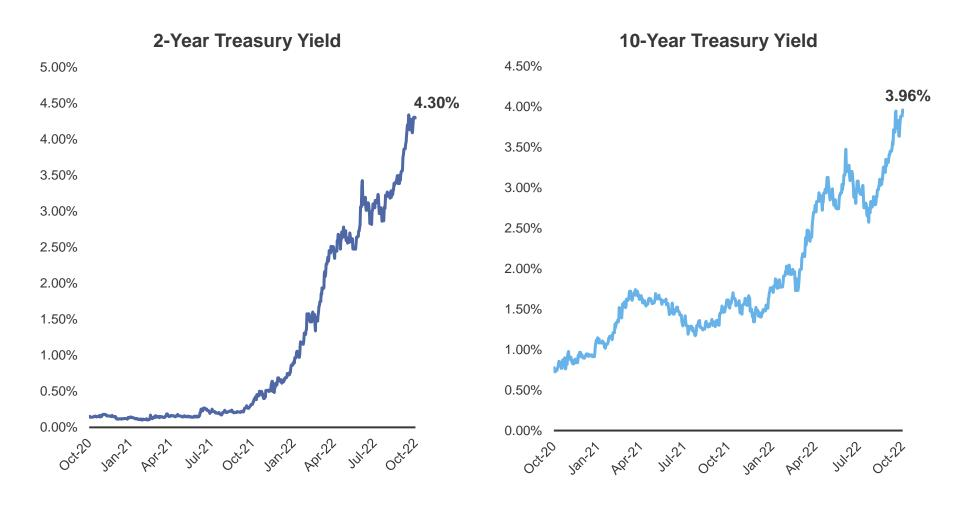




How Can I Get a 5% Yield in My Portfolio?

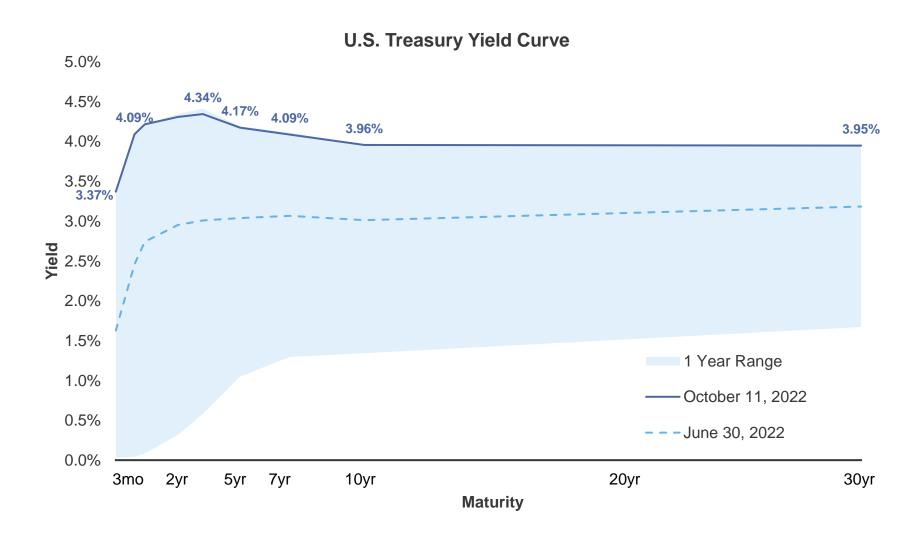


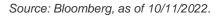
Treasury Yields Dramatically Climb Amid Fed's Continued Hawkish Rhetoric





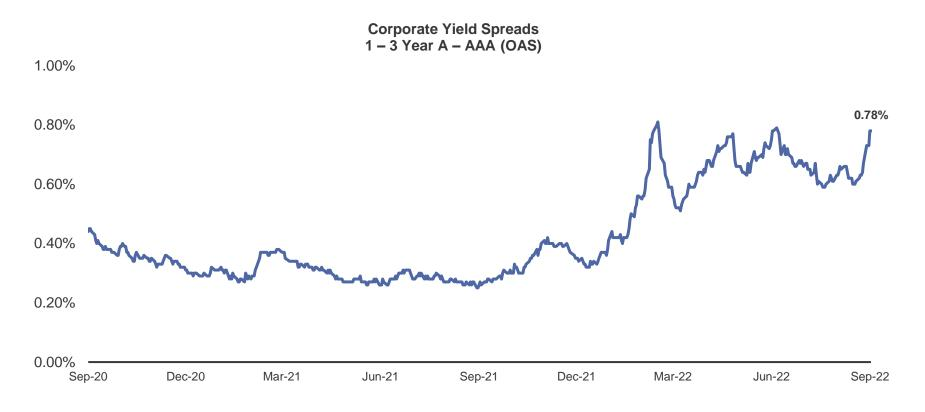
Treasury Yield Curve Remains Inverted





Credit Spreads Remain at Attractive Levels

- ► Investment-grade ("IG") corporate spreads have widened again with the recent upticks in market volatility, and if this trend continues, high-quality issuers could look more attractive and present opportunities to add allocations to portfolios;
- ▶ With the increasing possibility of a 2023 recession, higher-quality credits should be preferred, as banks and financials offer the best relative value but may also be hurt by a material economic slowdown or recession North American credit is expected to continue to outperform relative to other geographical regions





Eligible Investment Types

Sector	Allowed By IL Statutes	Allowed By Investment Policy		
Money Market Funds / LGIP (cash)	Yes ✓	Yes ✓		
TERM (Fixed Maturity LGIP 2-12 months)	Yes ✓	Yes ✓		
Certificates of Deposit	Yes ✓	Yes ✓		
U.S. Treasuries	Yes ✓	Yes ✓		
U.S. Agencies	Yes ✓	Yes ✓		
Supranational (e.g., World Bank)	Yes ✓	Yes ✓		
Municipal Bonds (taxable)	Yes ✓	Yes ✓		
U.S. Agency Mortgage-Backed Securities	Yes ✓	Yes ✓		
Commercial Paper	Yes ✓	Yes ✓		
Corporate Notes	Yes ✓	Yes ✓		
Corporate Bond ETF	Yes ✓	Yes ✓		



Why is this Worth my Time?.... Corporates Add Value

Index	2009	2010	2011	2012	2013	2014	2015	2016	2017	2018	2019	2020	2021
U.S. Treasury	14.35%	6.33%	3.66%	6.46%	1.29%	2.18%	1.54%	2.30%	2.36%	1.85%	6.56%	5.52%	0.34%
Bullet Agencies	9.29%	5.43%	3.36%	4.33%	1.24%	2.06%	1.51%	1.93%	1.94%	1.79%	5.64%	4.83%	-0.63%
Callable Agencies	6.95%	5.42%	3.36%	2.81%	0.91%	1.92%	1.45%	1.32%	1.51%	1.68%	5.60%	4.71%	-0.69%
Corporate AAA	5.98%	4.81%	3.15%	1.63%	0.70%	1.38%	1.28%	1.19%	1.46%	1.53%	5.40%	4.25%	-0.75%
Corporate AA	5.56%	3.61%	2.62%	1.61%	0.41%	1.30%	1.20%	1.09%	1.00%	1.52%	4.20%	4.15%	-0.86%
Corporate A	2.53%	3.54%	2.59%	1.52%	0.03%	1.29%	1.12%	0.81%	0.83%	1.38%	3.95%	3.17%	-0.92%
Municipals	2.14%	1.85%	2.32%	0.91%	-0.01%	1.24%	0.98%	0.19%	0.82%	1.36%	3.65%	2.76%	-1.10%
MBS 0-3	0.23%	1.24%	1.67%	0.85%	-0.19%	1.10%	0.90%	0.16%	0.65%	1.08%	3.16%	1.25%	-1.88%

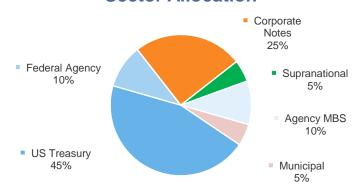


Sample Portfolio: 1-3 Year

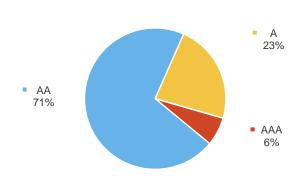
Portfolio Statistics

Duration	1.74 years
Gross Yield	4.33%

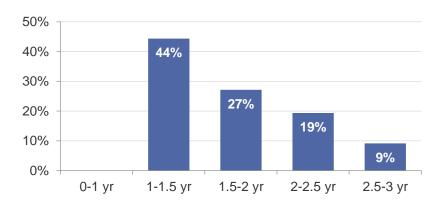
Sector Allocation



Credit Quality



Duration Distribution





Sample portfolio structured by PFMAM. Please see important disclosures at the end of this presentation.

Important Notes to Sample Portfolio

- Sample portfolio is provided for illustrative purposes only and are not a recommendation.
- Portfolios based on assumed investment noted on each respective page.
- Yield source Bloomberg as of September 23, 2022.
- Security universe sourced from Bloomberg and Market Axess and further limited to those issuers permitted by PFMAM's internal Approved Credit List.
- Actual yields and security availability may vary at time of purchase.
- As economic and market conditions may change in the future, so may PFMAM's recommendations as to the sale and purchase of securities in the portfolio.

McHenry County College's Investment Program

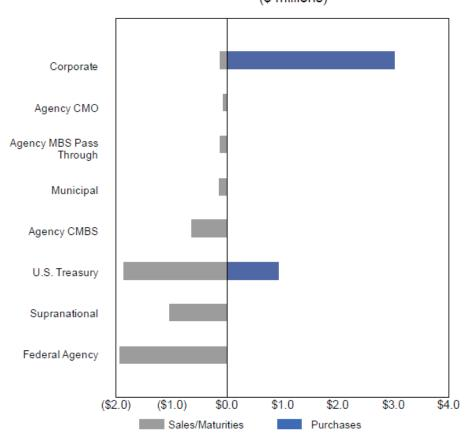


McHenry County College's Story

- Selected the team at PFMAM in 2014, and quickly got moving on an updated policy, establishing benchmarks, cash flow analysis and moving funds.
- MCC Cash Flow Optimized operating funds into Long-Term & Short-Term Portfolios
 - Long Term Portfolio
 - Began utilizing more investment types allowed by the College's policy
 - Commercial Paper
 - Corporate Notes
 - Corporate Bond ETF
 - Supranationals
 - Agency Mortgage-Backed Securities (MBS, CMO, CMBS)
 - has generated solid long-term performance and provided cash when the College needed to tap into reserves.
 - Short Term Portfolio
 - Cash flow driven; short term investments intended to pay bills
 - Yield at Cost of 3.50% as of 10/4/2022
 - September tax dollars invested at yields ranging from 3.68% 4.12%
- MCC Policy Updates Added Additional Permitted Investments
 - Added Corporate Notes
 - Added additional 1/3rd corporate capacity (up to 2/3^{rds} now allowable)

McHenry County College's Q2 Activity

Net Activity by Sector (\$ millions)



Sector	Net Activity
Corporate	\$2,903,849
Agency CMO	(\$54,445)
Agency MBS Pass Through	(\$124,149)
Municipal	(\$146,160)
Agency CMBS	(\$628,599)
U.S. Treasury	(\$911,002)
Supranational	(\$1,043,125)
Federal Agency	(\$1,939,101)
Total Net Activity	(\$1,942,733)



When is the Best Time to Invest?



When Is the Best Time to Invest?.....Yesterday

- Don't Pay For Liquidity You Don't Need
 - Optimize cash balances, excess cash leaves investment income on the table
 - Match short term investments with known cash liabilities
 - ► Funds not intended for spend should be invested in a longer term, reserve portfolio
- Do Not Market Time
 - Markets are efficient
 - Future rate hikes are likely already priced into most securities available to Community Colleges
 - Time is Money
 - Time in the market > Timing the Market
 - Disciplined, Defined Investment Strategy should work in all rate environments
 - Rates Rise Reinvest at higher yields, beneficial for future income
 - Rates Remain Stable extending duration = higher yields
 - Rates Fall Higher yields in longer term investments are locked in, opportunities to realize gains.

Cash Flow Analysis Leads to Longer Term Investing

Overnight

- Cash and equivalents, providing immediate availability
- Manage liquidity needs

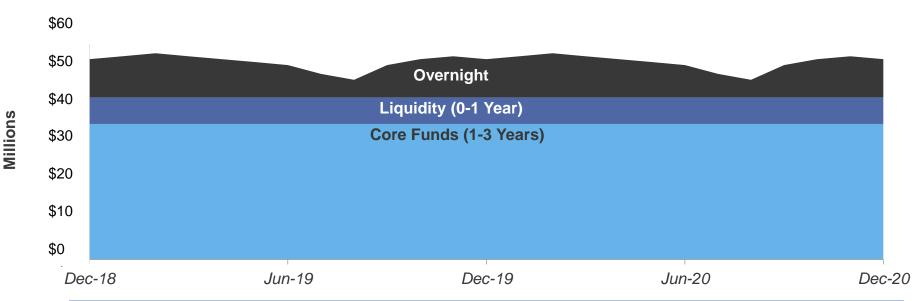
Liquidity

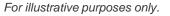
- Laddered investments to known and expected cash flows
- High-quality fixed income

Core

- Reserve funds not expected to be spent for the foreseeable future
- Intermediate- & longerterm investments

Sample Cash Flow Analysis





Investment Opportunities in Longer Maturities

Longer strategies can increase earnings potential, however they also come with increased risk

20 Years Ended December 31, 2021						
Bank of America Merrill Lynch Treasury Index	Duration (years)	Annualized Total Return	Cumulative Value of \$30 Million	Quarters With Negative Return		

Bank of America Merrill Lynch Treasury Index	Duration (years)	Annualized Total Return	Value of \$30 Million	Quarters with Negative Return
3M T Bill	0.24	1.29%	\$38,758,139	1 out of 80
1 Yr Treasury	1.00	1.67%	\$41,829,196	8 out of 80
1-3 Treasury	1.88	2.16%	\$46,040,710	15 out of 80
1-5 Treasury	2.64	2.65%	\$50,605,118	23 out of 80
1-10 Treasury	3.92	3.25%	\$56,847,146	26 out of 80

Summary Takeaway

- Interest rates will rise & fall
 - ▶ When?
 - ▶ How fast?
 - Establish a disciplined investment strategy to weather all market environments
- There are opportunities for your investment program:
 - Active maturity management
 - Diversification evaluation of sectors
 - Portfolio Segmentation understanding opportunity costs of excess liquidity & fund balance optimization
- Cash Flow is Key
 - Balances available for longer term investing vs. short term funds
- Investment Policy
 - Defines allowable investment types and any additional parameters

"Best time to invest was yesterday.

Next best time to invest is today.

Worst time to start investing is tomorrow."

Disclaimer

Investment advisory services are provided by PFM Asset Management LLC ("PFMAM"), an investment adviser registered with the U.S. Securities and Exchange Commission and a subsidiary of U.S. Bancorp Asset Management, Inc. ("USBAM"). USBAM is a subsidiary of U.S. Bank National Association ("U.S. Bank"). U.S. Bank is a separate entity and subsidiary of U.S. Bancorp. U.S. Bank is not responsible for and does not guarantee the products, services or performance of PFMAM. The information contained is not an offer to purchase or sell any securities. Additional applicable regulatory information is available upon request.

For more information regarding PFMAM's services please visit www.pfmam.com.