

EMERGING RISKS IN HIGHER EDUCATION: REGULATORY UPDATES May 2019, ICCCFO Conference

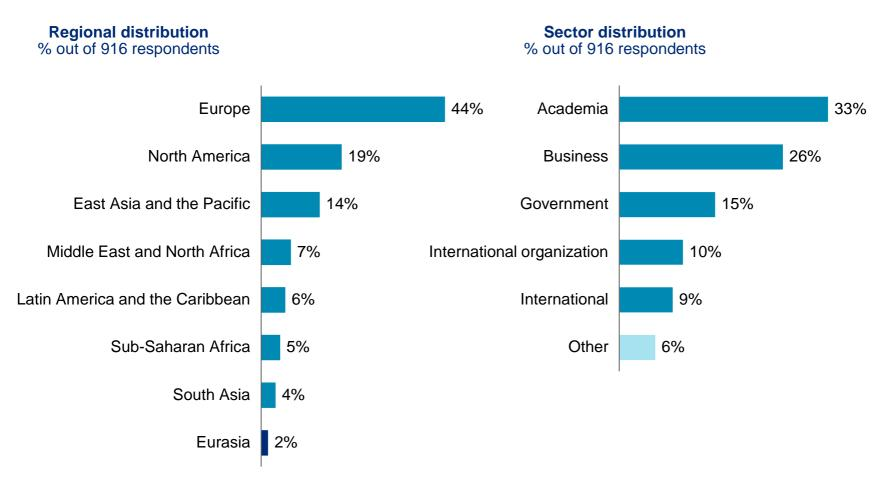


LASER FOCUS: WHAT ARE THE GLOBAL RISKS FACING EDUCATION?



A majority of respondents of the Global Risk Perception Survey are based in Europe, and many are affiliated with the academia sector

Global Risk Perception Survey: Demographic data of respondents



Global risks are uncertain events or conditions that could cause significant negative impact for several countries or industries within the next ten years

Global risk categories and surveyed risks

	olobai iisk categories ai	iu surveyeu risks			
	ECONOMIC	ENVIRONMENTAL	GEOPOLITICAL	SOCIETAL	TECHNOLOGICAL
	Asset bubbles in a major economy Deflation in	 Extreme weather events (e.g. floods, storms, etc.) Failure of climate 	 Failure of national governance (e.g. failure of rule of law, 	Failure of urban planningFood crises	 Adverse consequences of technological advances
	a major economyFailure of a major financial	change mitigation and	corruption, political deadlock, etc.)	Large-scale involuntary migration	Breakdown of critical information infrastructure and naturalise
•	mechanism or institution Failure/shortfall of critical	 Major biodiversity loss and ecosystem collapse (terrestrial or 	Failure of regional or global governanceInter-state conflict	Profound social instabilityRapid and	and networksLarge-scale cyberattacks
•	infrastructureFiscal crises in key economies	marine) • Major natural disasters	with regional consequences	massive spread of infectious diseases	 Massive incident of data fraud/theft
•	High structural unemployment or	(e.g. earthquake, tsunami, volcanic eruption,	Large-scale terrorist attacks	Water crises	
•	underemployment Illicit trade (e.g. illicit financial flows, tax evasion, human	 Man-made environmental damage and disasters (e.g. 	 State collapse or crises (e.g. civil conflict, military coup, failed states, etc.) 		
	trafficking, organized	oil spills, radioactive	 Weapons of 		

mass destruction

Source: World Economic Forum, Global Risks Report 2019

contamination, etc.)

crime, etc.)

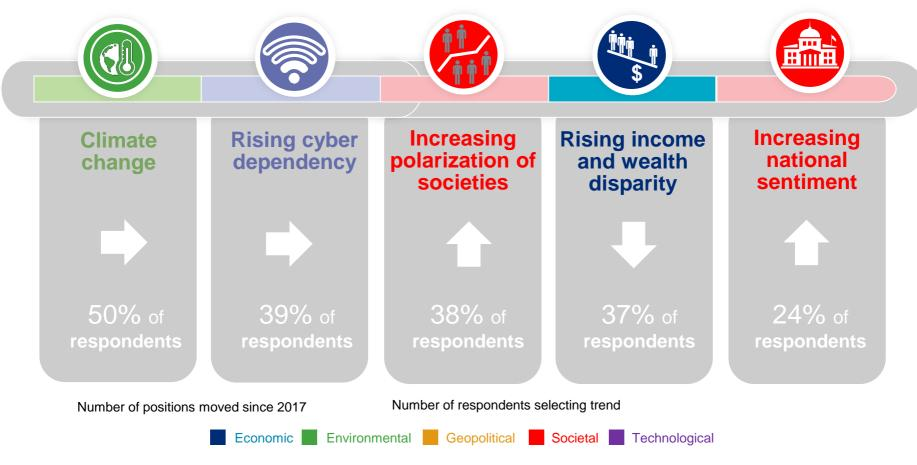
decrease)

 Severe energy price shock (increase or

· Unmanageable inflation

Climate change, rising cyber dependency and increasing polarization of societies are expected to shape global development in the next 10 years

Top trends shaping global development in the next 10 years



Note: Global Risk Perceptions Survey (749 responses worldwide): Respondents were asked to identify three trends that will shape global development in the next 10 years. Source: World Economic Forum, *Global Risks Report 2019*

Cyber threats continue to rise among executive concerns, against a backdrop of persistent economic fragility and increasing political uncertainty

Top 10 global risks for doing business

Rank	Risks	Change vs. 2017
1	High unemployment	•
2	National governance failure	•
3	Energy price shock	•
4	Fiscal crises	2
5	Cyber-attacks	13
6	Social instability	•
7	Financial institution failure	•
8	Critical infrastructure shortfall	•
9	Regional/Global governance failure	New risk
10	Terrorist attacks	•

Economic challenges

- High unemployment continues to be the top risk for business worldwide, while turbulent geopolitical conditions in oil exporting regions have heightened the risk of a global energy price shock
- Overall, concerns over economic fallouts are slightly eased as governments started to move to address the threats of fiscal crises, financial institution failure and critical infrastructure shortfall

Technological challenges

- The threat of cyber-attacks continues to grow significantly in the eyes
 of business executives all over the world. Revelations of large-scale
 state-on-state operations such as those in the North America and AsiaPacific regions have contributed to this rise in the level of concern over
 similar threats
- Concerns over data fraud and theft have also been heightened, most significantly in North America and East Asia and the Pacific

Geopolitical/Societal challenges

- National governance failure continued rise to become the second more important risk to doing business overall, reflecting the ongoing uncertainties coming from a turbulent global political scene (Brexit, US political climate and international relations, North Korea aggressions, unrest in Latin America, and renewed tension in the Middle East)
- Persistence of social instability reflects some of the political and economic uncertainty




Note: WEF Executive Opinion Survey (12,548 responses worldwide). Respondents could choose up to five risks which they viewed as being most important for doing business in their country. Aggregation methodology changes may result in minor differences for EOS 2016 comparisons, compared with materials used last year.



Increased emotional and psychological distress is primarily driven by the overlapping effect of societal, technological and work-related transformations

Key drivers of emotional and psychological distress



Societal stressors

- Political uncertainty/divisiveness
- Demographic change
- · Poverty and financial challenges
- · Conflict and violence
- Loneliness

Technological stressors

- · Addiction to digital technologies
- Replacement of interpersonal relationships
- Decline in empathy
- Fake news, echo chambers and promotion of unrest

Workplace stressors

- Poor engagement with work
- · Blurring of dividing line between work and life
- · Disruption due to automation
- Monitoring and tracking
- · Job insecurity and instability







Several potential political and economic risks arise from increased emotional and psychological distress

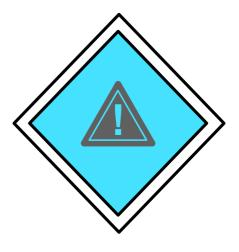
Potential risks stemming from emotional and psychological distress



Increased political disruption and social instability



Increased economic costs associated with mental health issues



Increased human capital risks (inc. insider threats) in the workplace

A Perfect Storm?



Industry Seismic Shifts and Disruptive Trends

US Colleges and Universities are:





Experiencing an unprecedented level of uncertainty as a result of actions taken by the **current U.S. Administration**.



Facing financial challenges.



Delivering education through innovation.



More focused on **M&A** more than ever before.



Under increasing scrutiny to make sure they take precautions to protect their students from **discrimination**.

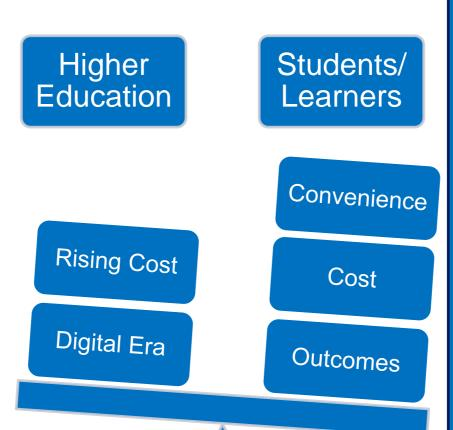
Higher Education Market Trends

- On-campus enrollment is declining
- Millions of graduates are returning to college online
- Tuition pricing under severe pressure after years of price increases
- Non-flagship state universities looking for solutions to address financial pressure
- Too many universities are creating an oversupply
- Today's college students demand flexible learning options
- Employers increasingly utilizing higher education for workforce development

Ability to respond to trends

Disrupted
Industries:

- Publishing
- Automotive
- Textile
- Music
- Steel
- Trucking and Logistics
- Telecommun ications
- Health Care
- Retail



Students Today:

- 1 in 5 is at least 30
- About half are financially independent
- 1 in 4 is caring for a child
- 47 percent go to school part time at some point
- A quarter take a year off before starting school
- 2 out of 5 attend a two-year community college
- 44 percent have parents who never completed a bachelor's degree

Comparing Market Segments

The market segment for adult degree completion is larger than the traditional high school segment

- 37 42 million adults with college credit and no degree
- Up to 5 million with high school diploma realize need (26 -34)

Digital Learning

18% increase in number of public institutions offering online degrees from 2012

29% increase in number of private institutions offering online degrees

- 23% of all learners will be online by 2020
- That's 4 million
- 80% enroll within 150 miles of where they live

NCES, 2017

EMERGING LITIGATION TRENDS

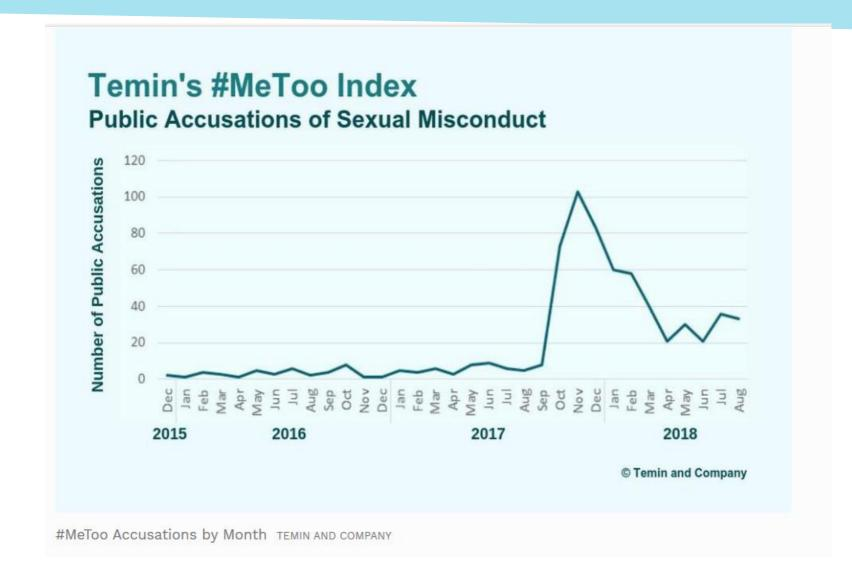
Higher Education Claim Awards Greater Than \$250K From United Educators Large Loss Report

Category of Claim	HE/ K-12	2019	2018	2017	2016	2015	2014	2013	2012
Discrimination	12/9	400K- 850K	6.5M	750-850K	4.85M	50K-2M	256K-4.5M	200-305k	270-650K
Wrongful Death	8/12	423K- 14M	1.26M	0	1M-20.5M	375-700K	150K-5.5M	375K-8M	0
Negligence	3/5	INCL WD	0	900K	0	700K-4.5M	41.75M	0	100K-1M
Sexual Harassment	5/7	0	1M-500k	2.45M	0	250-650K	255K	750K-1M	725K-2.5M
Sexual Assault/ Molestation	8/26	250K- 500M	20M- 275K	250K-88M	4.5M	700K- 1.28M	400K-30M	600K-6.5M	0
Concussion	1/5	5.87M	1.1M	10.5M	1-1.03M	75M	0	0	0
Abuse of Special Education	0/15	0	3.85M- 900K	0	2.2-5.3M	920K-8M	950K	650K-1M	0
Civil Rights	1/0	0	0	0	900K	0	0	0	0
Employment	3/1	0	0	0	335K-4M	0	0	0	0
Free Speech	1/2	550K	0	0	325-600K	0	0	0	0
Medical Care/ Research	7/0	0	0	0	840K	9-10M	260K- 29.3M	0	0
Unequal Pay	2/0	250K- 2.7M	0	0	0	0	0	0	0

Higher Education Claim Awards Greater Than \$250K UE Large Loss Report

Category of Claim	HE/ K-12	2019	2018	2017	2016	2015	2014	2013	2012
Disabilities	1/1	1M- 1.3M	0	0	0	0	0	0	0
Breach of Contract	1/1	425K	0	750K//2.8M Legal fees	0	0	0	0	0
Facilities	0/2	0	0	7.1M	0	0	375K	0	0
Hazing	2/1	0	250K	795K-1M	1.1M	0	0	0	0
Hiring & Firing	3/2	0	0	0	0	0	280K	710K	1.65-5.9M
Gender Issues	1/1	780K- 800K	0	0	0	0	0	0	0
Defamation	1/0	0	375K	0	0	0	0	0	550K
Bullying	0/5	700K	700-262K	0	0	0	0	270K-4.2M	0
Slips & Falls	2/0	0	0	0	0	0	0	915K-1.3M	225K
Retaliation	2/1	0	0	0	0	0	0	0	418K-1.1M
Whistleblower	1/1	0	275K	0	0	0	0	0	300K-1.4M
Wrongful Termination	1/2	0	750-250K	0	0	0	0	0	0
Workplace Issues	2/1	500k- 1.25M							

#MeToo Index



17

The Weinstein Effect

- Tone and tenor of coverage has changed.
 - 24/7 news media cycle.
 - Facebook and Twitter.
- In 2017, 70% of Americans described sexual harassment as a "very serious problem".
 - In 1998 at the height of the Clinton impeachment scandal – only 36% did.
- Women are believed.
 - High profile women come forward.
 - Media coverage.
 - Across industries.



Statistics are Mixed

- Prevalence of sexual harassment in the workplace:
 - Almost half of U.S. women say they have been sexually, verbally, or physically harassed at work.
 - But a 2016 EEOC study found that 70% of victims never come forward (some studies as high as 90%).
- Frequency
 - EEOC saw a **fourfold** increase in visitors to the "sexual harassment" portion of its website after the Weinstein allegations broke
 - EEOC filed 66 harassment lawsuits, including 41 that included sexual harassment allegations
 - more than a 50% increase from 2017.
- Severity
 - EEOC recovered almost \$70M for victims of sexual harassment in FY 2018, up from only \$47.5M in FY 2017.
 - Consider indirect costs as well decreased productivity, increased turnover and reputational damage

Key Market Coverage Issues

- Athletic Participants & Sporting Events: TBI (Traumatic Brain Injury) & CTE (Chronic Traumatic Encephalopathy)
- Coverage triggers for Professional Liability, EBL, Sexual Molestation, for example:
- Defense Inside/Outside Limits
- Automatic Extended Reporting Period claims made coverages –
- Drones / UAV's note any limitations and definitions
- Professional Services who is covered?
- CGL Exception to Professional Services exclusion Clarification
- Student Discrimination excluded? Silent?
- Law Enforcement Armed and Unarmed covered?
- Cyber
- Automobile
- Watercraft
- Crisis Response Coverage
- Workers Compensation

MARSH 20

Loss Drivers

- General Liability
 - Slips and falls
 - Sexual assaults
- Educators Legal Liability
- Employment Practices Liability
 - Reverse Title IX
 - Accreditation/fiscal health
- Excess Liability
 - Volatility
 - Catastrophic bodily injury
- PK-12
 - Bus accidents
 - Sexual assaults/misconduct
 - Assaults

Complex Claims on the Rise

- Drivers:
 - Traumatic Brain Injury (BI)
 - Chronic Traumatic Encephalopathy (CTE),
 - Sexual Assault,
 - Sexual Molestation,
 - Gender discrimination
- Value of Historic Insurance Policy
 - Lack of key exclusions
 - Lower deductibles
 - Absence of aggregate limits for certain exposures, and
 - Defense costs paid in addition to the limits of liability
 - Occurrence vs. claims made coverage form
 - Sexual misconduct type of "long-tail" exposure
 - Allocation of cost amongst policies or institutions

Risk Management in Higher Education



What is the way forward for your institution?

How can you manage your changing risk profile?

The elevation of the risk function within the organization is something we're going to see more of. Having a seat at the executive table and also a direct connection to the board is definitely something I see increasing."

— CHIEF RISK OFFICER AT A PUBLIC RESEARCH UNIVERSITY

Potential Institutional Risks – A Sampling!

Faculty, staff Safety and Study abroad and Natural disasters Environmental and/or student security foreign students misconduct Hazing/sexual Data loss Legal compliance Minors on campus Substance Abuse abuse incidents and recovery Faculty on campus Medical Medical **Active Shooters** (background checks, **Athletics** Malpractice Misconduct research integrity Accommodation **Immigration** Defamation

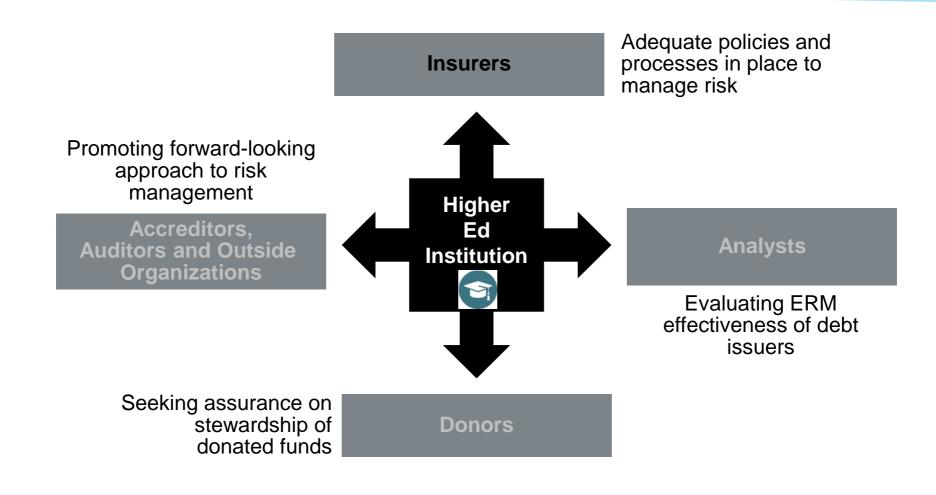
26

Management of Risk Profile

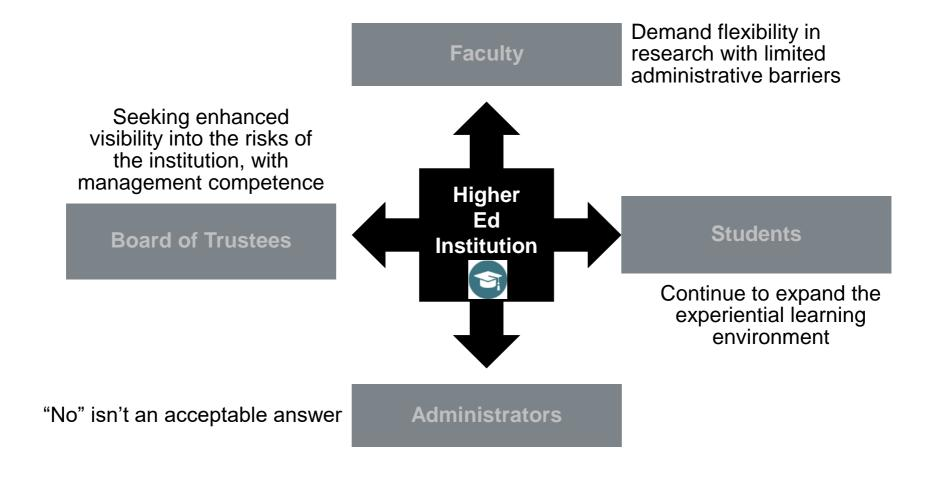
- Risks are intensifying and evolving
- It is reported that social media has tripled the threat level of reputational and operational risks
- Stakeholder expectations are increasing
- Boards are increasingly accountable

Time is better spent preparing vs. repairing

External Stakeholder Expectations are Increasing



Internal Stakeholder Expectations are Increasing



View of the Traditional Risk Manager

In changing times – these issues still matter

Financial Challenges

- Appropriate insurance limits
- Predictable losses and claims
- Remove budget uncertainty
- Alternative financing vehicles

Operational Risk Management

- Allocation of risk amongst parties
- Increased focus on safety of students
- The basics still matter – we still have buildings, cars, and people

Crisis Management

- New world of social media
- How you manage emergencies will be publicly adjudicated

"Meeting challenges gives rise to opportunities."

Intellectual capital list – Selected publications

MMC

- Global Risk Center, Getting Ahead in Cyber Risk: A Differentiated Approach for Communications, Media and Technology Providers, 2018
- Global Risk Center, The Twin Threats of Aging and Automation, 2018
- Global Risk Centre, Reporting Climate Resilience: The Challenges Ahead, 2018
- Global Risk Centre, Climate Resilience Handbook 2018
- Global Risk Centre, <u>Getting Practical with Emerging Risks</u>, 2018
- Global Risk Centre, <u>Financing for Climate Resilience</u>, 2018
- Global Risk Center, MMC Cyber Handbook 2018: Perspectives on the Next Wave of Cyber, 2018
- Global Risk Center, The Emerging Risks Quandary: Anticipating Threats Hidden in Plain Sight, 2016
- Asia Pacific Risk Center, <u>From Threats To Impact: Evolving Risk Concerns in Asia Pacific Vol. 3</u>
- Asia Pacific Risk Center, <u>Infrastructure Asset Recycling: Insights for governments and investors</u>, 2018
- Marsh,, 2018

MMC Partners

- World Economic Forum (WEF), <u>Global Risks Report 2018</u>, 2018
- World Economic Forum (WEF), <u>Regional Risks For Doing Business 2018</u>, 2018
- World Energy Council, <u>World Energy Trilemma 2018</u>, 2018
- Women Corporate Directors (WCD), WCD MMC Cyber Risk Management, 2018
- Association for Financial Professionals (AFP), <u>2018 AFP Risk Survey</u>, 2018
- FireEye, Cyber Evolution: En Route to Strengthening Resilience in Asia-Pacific, 2018

