



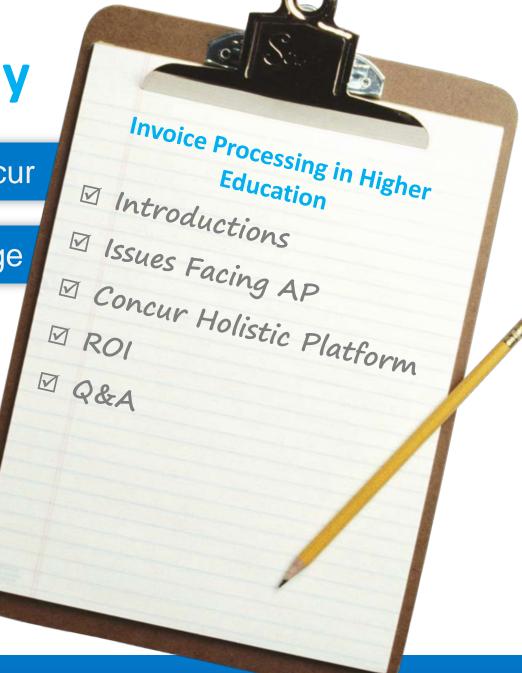
Overview of Discussion Today

Randy Wayman | Regional Sales Executive, Concur

Scott Brady | Interim Controller, College of DuPage

Contact for follow-up:

randy.wayman@concur.com 682.208.6404



There is A LOT of Spend to Manage!











Direct PO Indirect PO Indirect non-PO

P-card

Expense reports

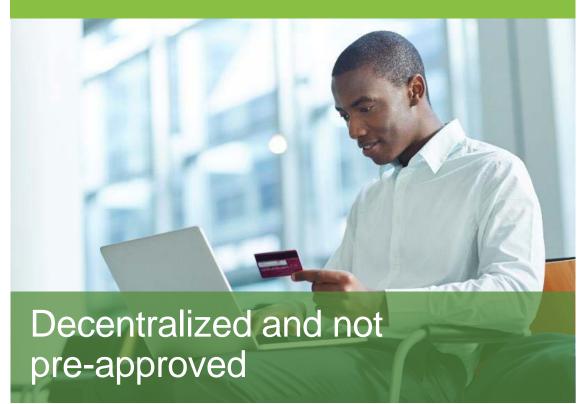
Spend is Split into Two Categories

Pre-approved spend

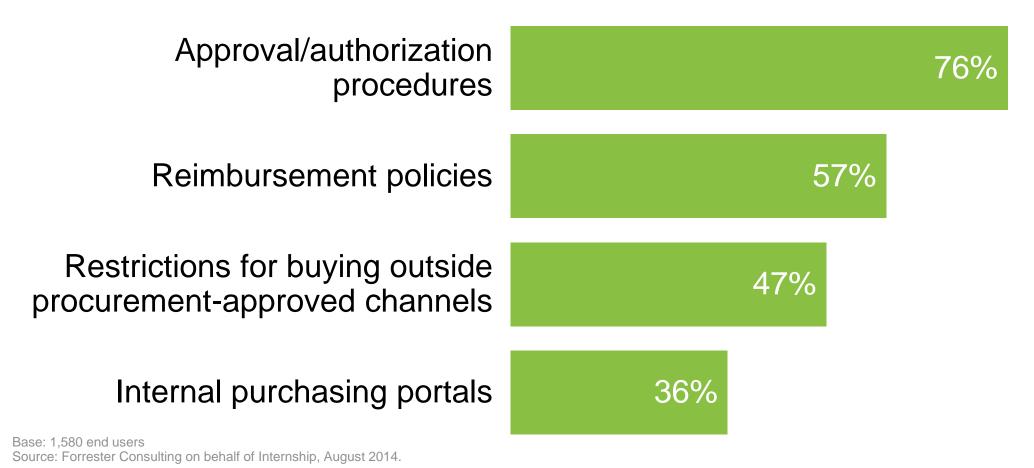


Centralized, process-driven, and can be automated

User-driven spend



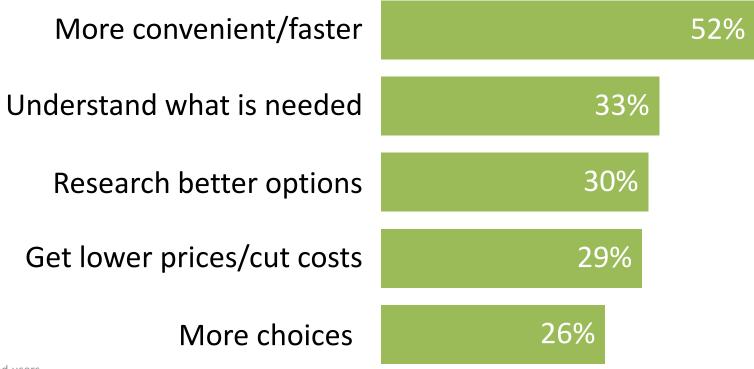
"Which of the following procurement policies are in place today?"





Rise of the Empowered Business User

"What are the most important factors prompting you to purchase products or services for work yourself?"



Base: 1,580 end users

Source: Forrester Consulting on behalf of Internship, August 2014.

Your AP challenges



Manual data entry

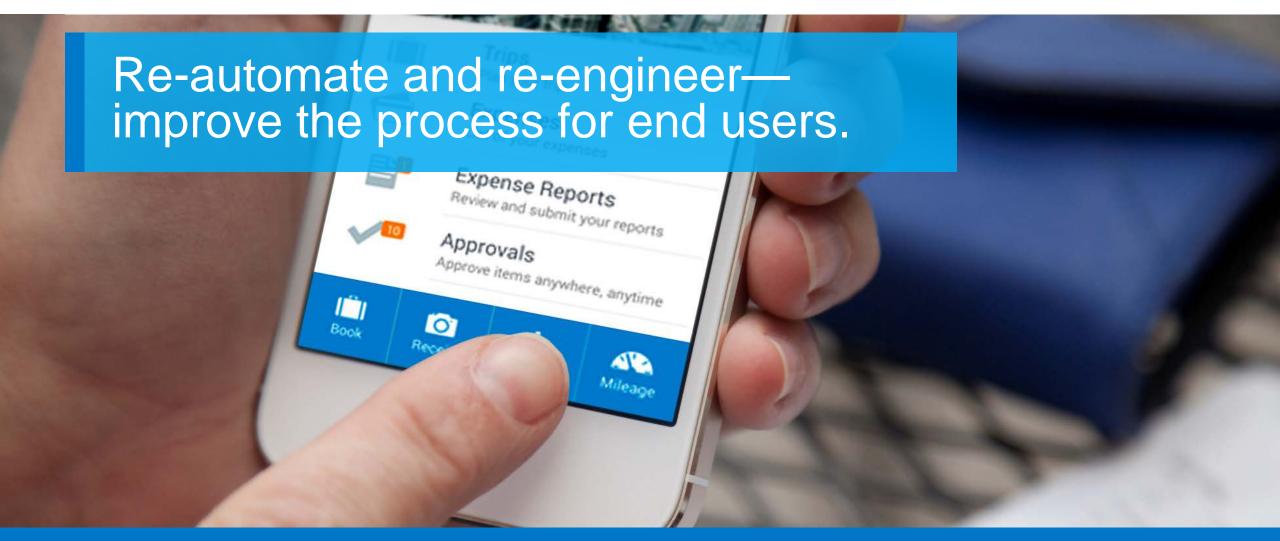
Cash flow management

✓ Lost invoices

✓ Insufficient controls

✓ Long cycle times

Innovating accounts payable.






The Concur Higher Ed Approach

Assigned H.E. Deployment Team

Create a mobile experience.



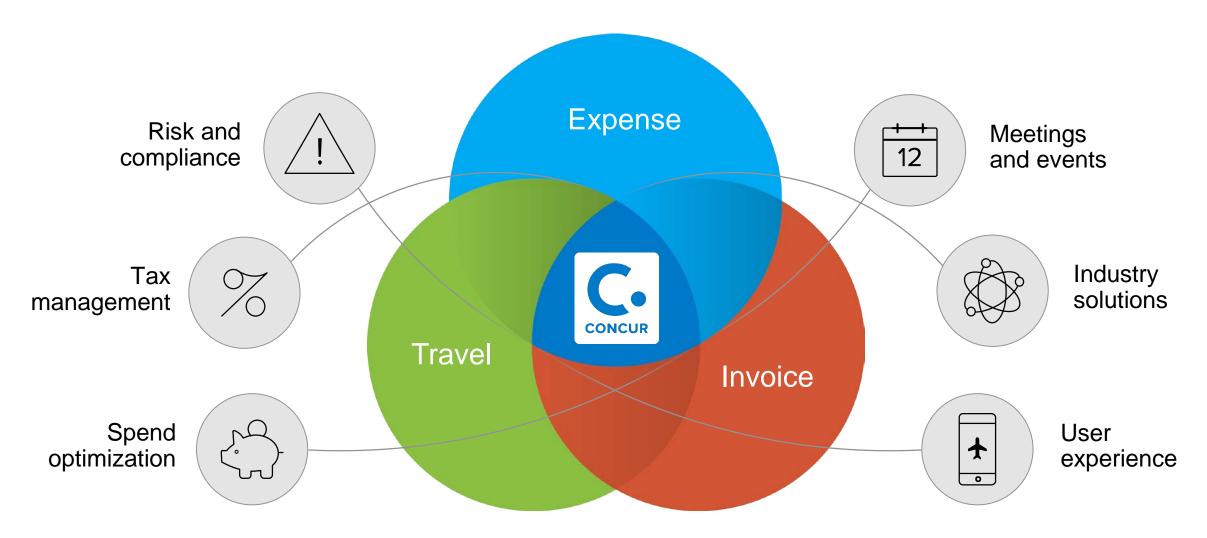
User
Conference &
VerticalSpecific
Groups

Client
Executive
Service
Support

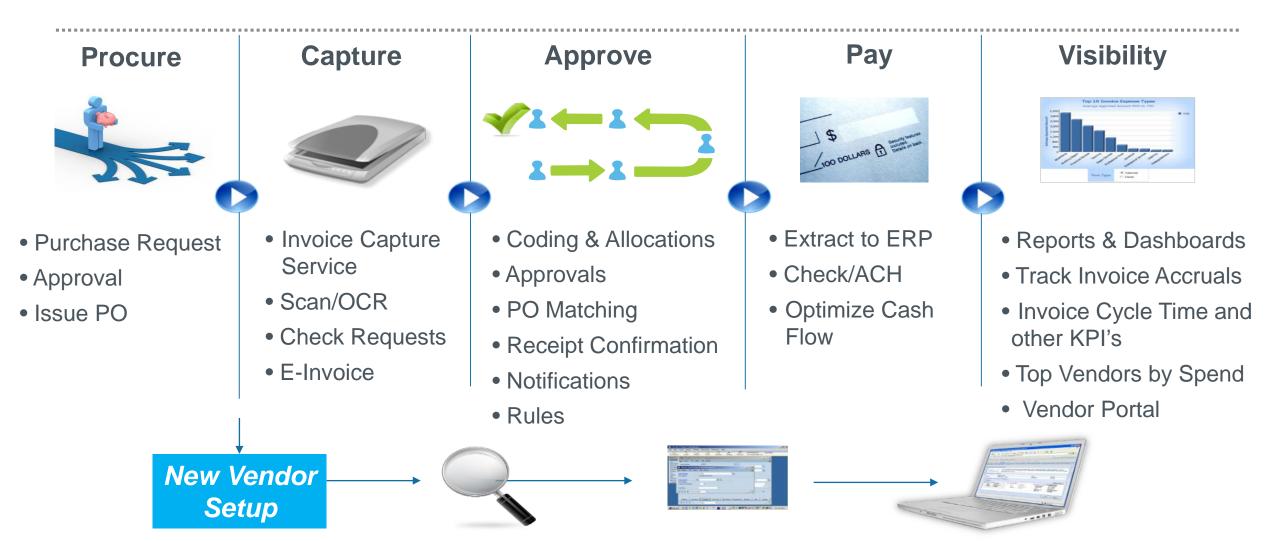
Create an efficient AP engine.



Capture All Employee Spend



Concur Invoice Management





Concur Invoice Capture



- Concur handles fulfillment globally 3 locations
- OCR is fully capable from day 1, no training required
- 2 OCR engines + Concur Validation = top accuracy
- Single ecosphere Concur employees, no third-party
- Futureproofing with SAP Leonardo



Concur Invoice Business Value



505% Five	year ROI
-----------	----------

5-month Payback period

\$15,418 Average annual savings per 1,000 invoices

134% Time on invoice mngt tasks

51% Average vendor pay acceleration

of questions to AP from vendors

LOB staff productivity from mobile

[&]quot;The Business Value of Concur Invoice" report, IDC, Inc., February, 2017



145%

111%

College of DuPage ROI Discussion

- Vendor Invoice Spend
 - Pay with Virtual Mastercard
 - Averaging 28% Attach Rate
 - COD Invoice Spend \$70mm
 - 20% conservative attach estimate \$14mm
 - Rebate of 1.5% \$210k
 - 18,000 annual invoices \$60k

Other benefits

- Back Office efficiency eliminate all manual invoice entry
- Employee Job enrichment
- Check Requests \$1 per check
- Online Requisitions
- Vendor portal





